Schlüter®-JOLLY

Edge protection for wall tiles protection



and smart corners and connectors










The new Schlüter-JOLLY

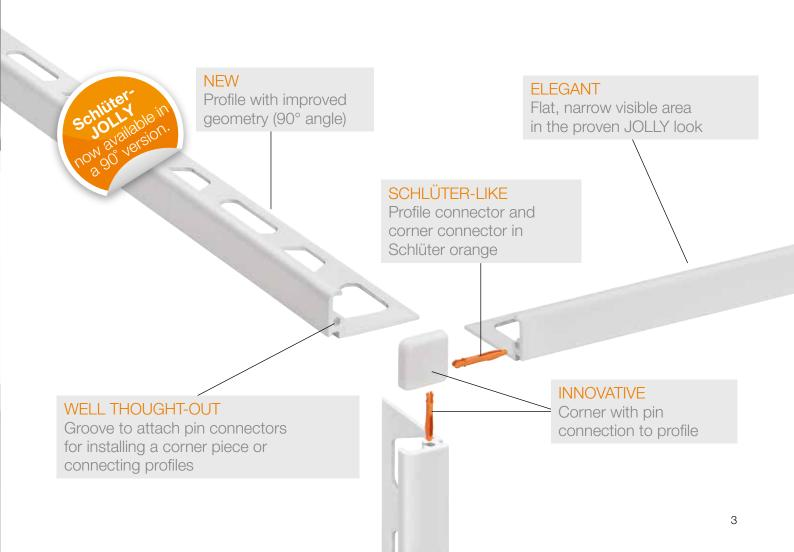
The well-known profile has a new 90° geometry for perfect edge protection. We have also developed a new solution to optimise neat edge and corner finishing: A new corner piece for Schlüter-JOLLY that is quickly and securely attached with pins. This creates neat and dependable solutions for corners where three tiled surfaces come together. The new corner piece is available in many different materials and finishes, including select TRENDLINE-colours. Thanks to the new profile cross-sections, JOLLY and QUADEC profiles can now be combined as well.

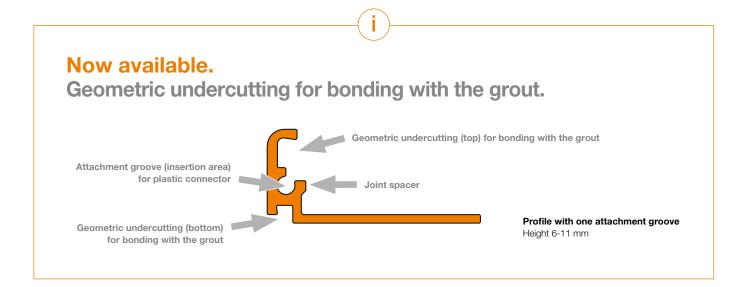


Design from a fresh angle

- ✓ Trusted profile in new
 90° geometry for wall installation
- **✓** Proven joint spacer
- ✓ 2 grout joints: dependable and durable edge protection
- ✓ Attachment groove for profile and corner connectors
- ✓ Innovative snap-in connection for corners
- ✓ Easy corner installation without mitre cuts
- Clean and symmetrical edge and corner formations

- ✓ Pin connectors for profiles and corners
- √ Corners made of solid materials
- ✓ Universal corners for use on the right and left
- ✓ Corners suited for creating 2-way and 3-way corner formations
- ✓ Corner formation feasible with or without prefabricated part
- ✓ Corner formation can also be combined with Schlüter-QUADEC profiles



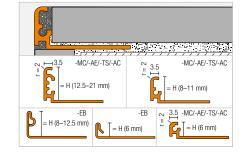


Schlüter®-JOLLY



Schlüter-JOLLY are decorative metal profiles to finish and protect tiled external wall corners and other tiled edges, e.g. tiled skirting. The 90 degree angled finishing leg safeguards tiles against mechanical damage. The joint spacers on both sides create a uniform grout joint with the tile. The geometric profile undercutting offers additional bonding surface for the grout. The innovative plug-in connection of the corner pieces results in neat, visually appealing corner formations.

(Product data sheet 2.3)



Schlüter®-JOLLY-MC				
chrome plate	ed brass			
H (mm)	L = 2.50 m Art. No.			
6	J 60 MC			
8	J 80 MC			
10	J 100 MC			
11	J 110 MC			
12.5	.l 125 MC			

Schlüt	er®-	-JOLLY-EB		123	Schlüt	er®.	-JOLLY-AE		173
brushed	stain	less steel V2A			anodised	l alun	ninium		
H (mm	1)	_	= 2.50 m Art. No.		H (mm	1)	_	= 2.50 m art. No.	
6	6	J	60 EB		6	6	J	60 AE	
8	(3)	J	80 EB		8	3	J	80 AE	
10	(3)	J	100 EB		10	3	J	100 AE	
11	6	J	110 EB		11	3	J	110 AE	
12.5	3	J	125 EB		12.5	3	J	125 AE	

For 3 metre length, add "/300" to art. no. (e.g. J 60 AE/300).

4

CORNER | CONNECTOR

Schlüter®-JOLLY-MC/EV

90° external corner solid chrome plated brass

H (mm)	Art. No.
6	EV / J 60 MC
8	EV / J 80 MC
10	EV / J 100 MC
11	EV / J 110 MC
12.5	EV / J 125 MC

Schlüter®-JOLLY-EB/EV

90° external corner brushed solid stainless steel V2A

H (mm)	Art. No.
6	EV / J 60 EB
8	EV / J 80 EB
10	EV / J 100 EB
11	EV / J 110 EB
12.5	EV / J 125 EB

Schlüter®-JOLLY-AE/EV

90° external corner anodised aluminium

H (mm)	Art. No.
6	EV / J 60 AE
8	EV / J 80 AE
10	EV / J 100 AE
11	EV / J 110 AE
12.5	EV / J 125 AE







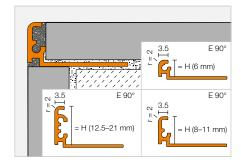
For an overview of finishes and colours as well as information on radius perforation, please see our price list PS 22 from page 284.

Schlüter®-JOLLY-TS



Schlüter-JOLLY-TS are decorative profiles to finish and protect tiled external wall corners and other tiled edges, e.g. in tiled skirtings. The 90 degree angled finishing leg safeguards tiles against mechanical damage. The profiles are made from powder-coated, textured aluminium. The joint spacers on both sides create a uniform grout joint with the tile. The geometric profile undercutting offers additional bonding surface for the grout. The innovative plug-in connection of the corner pieces results in neat, visually appealing corner formations.

(Product data sheet 2.3)



Schlüter®-JOLLY-TSI (75)

aluminium, textured natural ivory

Н	(mm)			= 2.50 m Art. No.
	6	©	J	60 TSI
	8	③	J	80 TSI
	10	③	J	100 TSI
	11	③	J	110 TSI
12	2.5	©	J	125 TSI
	14		J	140 TSI
	16		J	160 TSI
	21		J	210 TSI

Schlüter®-JOLLY-TSC

aluminium, textured natural cream

H (mr	n)	L = 2.50 III Art. No.
6	€	J 60 TSC
8	€	J 80 TSC
10	€	J 100 TSC
11	3	J 110 TSC
12.5	(3)	J 125 TSC

Schlüter®-JOLLY-TSBG

(73)

73

73

73

(Z)

aluminium, textured natural beige grey

H (mm)		L = 2.50 m Art. No.
6	(3)	J 60 TSBG
8	(3)	J 80 TSBG
10	(3)	J 100 TSBG
11	(3)	J 110 TSBG
12.5	(3)	J 125 TSBG

Schlüter®-JOLLY-TSB

aluminium, textured natural beige

H (mr	n)	L = 2.50 m Art. No.
6	€	J 60 TSB
8	€	J 80 TSB
10	€	J 100 TSB
11	(3)	J 110 TSB
12.5	(3)	J 125 TSB

aluminium, textured natural stone grey

73

H (m	m)	L = 2.50 m Art. No.
6	8	J 60 TSSG
8	6	J 80 TSSG
10	6	J 100 TSSG
11	6	J 110 TSSG
12.5	8	J 125 TSSG
14		J 140 TSSG
16		J 160 TSSG
21		J 210 TSSG

Schlüter®-JOLLY-TSG

aluminium, textured natural grey

H (mm)		L = 2.50 m Art. No.
6	6	J 60 TSG
8	③	J 80 TSG
10	3	J 100 TSG
11	6	J 110 TSG
12.5	8	J 125 TSG

Schlüter®-JOLLY-TSOB (75)

aluminium, textured natural bronze

H (mr	n)	L = 2.50 m Art. No.
6	6	J 60 TS0B
8	6	J 80 TS0B
10	6	J 100 TS0B
11	6	J 110 TS0B
12.5	6	J 125 TS0B
14		J 140 TS0B
16		J 160 TS0B
21		J 210 TS0B

Schlüter®-JOLLY-TSLA

aluminium, textured natural light anthracite

H (mm)		L = 2.50 m Art. No.
6	8	J 60 TSLA
8	6	J 80 TSLA
10	8	J 100 TSLA
11	€	J 110 TSLA
12.5	€	J 125 TSLA

Schlüter®-JOLLY-TSDA

aluminium, textured natural dark anthracite

H (mn	1)	L = 2.50 m Art. No.
6	8	J 60 TSDA
8	3	J 80 TSDA
10	6	J 100 TSDA
11	6	J 110 TSDA
12.5	(3)	J 125 TSDA

For 3 metre length, add "/300" to art. no. (e.g. J 60 TSI/300).



Schlüter®-JOLLY-MBW

Schlüter®-JOLLY-MGS

73

73

aluminium, textured natural rustic brown

H (mm)		L = 2.50 m Art. No.
6	3	J 60 TSR
8	3	J 80 TSR
10	6	J 100 TSR
11	6	J 110 TSR
12.5	③	J 125 TSR

colour coated aluminium, matte brilliant white

H (mm)		L = 2.50 m Art. No.
6	6	J 60 MBW
8	6	J 80 MBW
10	6	J 100 MBW
11	6	J 110 MBW
12.5	6	J 125 MBW

colour coated aluminium, matte graphite black

H (mm)		L = 2.50 m Art. No.
6	6	J 60 MGS
8	6	J 80 MGS
10	6	J 100 MGS
11	€	J 110 MGS
12.5	(3)	J 125 MGS

For 3 metre length, add "/300" to art. no. (e.g. J 60 TSI/300).

CORNER | CONNECTOR

Schlüter®-JOLLY-TS/EV

90° external corner aluminium, textured natural

H (mm)	Art. No.
6	EV / J 60*
8	EV / J 80*
10	EV / J 100*
11	EV / J 110*
12.5	EV / J 125*
14	EV / J 140**
16	EV / J 160**
21	EV / J 210**

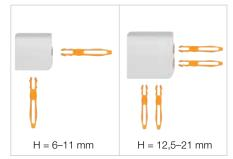
Schlüter®-JOLLY-AC/EV

90° external corner for JOLLY-MBW/-MGS, colour coated aluminium

H (mm)	Art. No.
6	EV / J 60***
8	EV / J 80***
10	EV / J 100***
11	EV / J 110***
12.5	EV / J 125***







Schlüter®-JOLLY/V

connector for JOLLY profiles (4 pcs.)

Art. No. V / JPP 4





To complete the art. no., add the finish/colour (e.g. EV / J 60 MGS)

MBW MGS

- * Finishes/colours: TSB TSBG TSC TSDA TSG TSI TSLA TSOB TSR TSSG
- ** Finishes/colours: TSI TSOB TSSG
- *** Finishes/colours: MBW MGS

AVAILABLE FINISHES/COLOURS























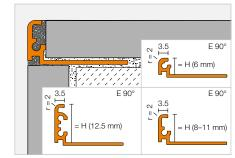


For an overview of finishes and colours as well as information on radius perforation, please see our price list PS 22 from page 284.

Schlüter®-JOLLY-A



Schlüter-JOLLY-A is a decorative profile made of anodised aluminium to finish and protect tiled external wall corners and other tiled edges, e.g. tiled skirting. The 90 degree angled finishing leg safeguards tiles against mechanical damage. The joint spacers on both sides create a uniform grout joint with the tile. The geometric profile undercutting offers additional bonding surface for the grout. The innovative plug-in connection of the corner pieces results in neat, visually appealing corner formations. (Product data sheet 2.3)



Schlüter®-JOLLY-ACG 73

polished chrome anodised aluminium

H (mm)		L = 2.50 m Art. No.
6	€	J 60 ACG
8	3	J 80 ACG
10	(3)	J 100 ACG
11	(3)	J 110 ACG
12.5	③	J 125 ACG

Schlüter®-JOLLY-ACGB

brushed chrome anodised aluminium

H (mm)	L = 2.50 m Art. No.
6	J 60 ACGB
8	J 80 ACGB
10	J 100 ACGB
11	J 110 ACGB
12.5	J 125 ACGB

73

H (mm)	L = 2.50 m Art. No.
6	J 60 ACGB
8	J 80 ACGB
10	J 100 ACGB
11	J 110 ACGB
12.5	J 125 ACGB

Schlüter®-JOLLY-AM

matte brass anodised aluminium

H (mm)	L = 2.50 m Art. No.
6	J 60 AM
8	J 80 AM
10	J 100 AM
11	J 110 AM
12.5	J 125 AM

Schlüter®-JOLLY-AMG

polished brass anodised aluminium

H (mm)	L = 2.50 m Art. No.
6	J 60 AMG
8	J 80 AMG
10	J 100 AMG
11	J 110 AMG
12.5	J 125 AMG

Schlüter®-JOLLY-AMGB

73

brushed brass anodised aluminium

H (mm)	L = 2.50 m Art. No.	
6	J 60 AMGB	
8	J 80 AMGB	
10	J 100 AMGB	
11	J 110 AMGB	
12.5	J 125 AMGB	

73

(T)

Schlüter®-JOLLY-AK

matte copper/bronze anodised aluminium

H (mm)	L = 2.50 m Art. No.	
6	J 60 AK	
8	J 80 AK	
10	J 100 AK	
11	J 110 AK	
12.5	J 125 AK	

Schlüter®-JOLLY-AKG 73

polished copper/bronze anodised aluminium

H (mm)	L = 2.50 m Art. No.	
6	J 60 AKG	
8	J 80 AKG	
10	J 100 AKG	
11	J 110 AKG	
12.5	J 125 AKG	

Schlüter®-JOLLY-AKGB

brushed copper/bronze anodised aluminium

H (mm)	L = 2.50 m Art. No.	
6	J 60 AKGB	
8	J 80 AKGB	
10	J 100 AKGB	
11	J 110 AKGB	
12.5	J 125 AKGB	

For 3 metre length, add "/300" to art. no. (e.g. J 60 ACG/300).



matte titanium anodised aluminium

H (mm)	L = 2.50 m Art. No.
6	J 60 AT
8	J 80 AT
10	J 100 AT
11	J 110 AT
12.5	J 125 AT

Schlüter®-JOLLY-ATG 53

polished titanium anodised aluminium

H (mm)	L = 2.50 m Art. No.	
6	J 60 ATG	
8	J 80 ATG	
10	J 100 ATG	
11	J 110 ATG	
12.5	J 125 ATG	

Schlüter®-JOLLY-ATGB

brushed titanium anodised aluminium

H (mm)	L = 2.50 m Art. No.	
6	J 60 ATGB	
8	J 80 ATGB	
10	J 100 ATGB	
11	J 110 ATGB	
12.5	J 125 ATGB	

Schlüter®-JOLLY-ABGB

brushed antique bronze anodised aluminium

H (mm)	L = 2.50 m Art. No.	
6	J 60 ABGB	
8	J 80 ABGB	
10	J 100 ABGB	
11	J 110 ABGB	
12.5	J 125 ABGB	

Schlüter®-JOLLY-AGRB

brushed chrome graphite anodised aluminium

H (mm)	L = 2.50 m Art. No.
6	J 60 AGRB
8	J 80 AGRB
10	J 100 AGRB
11	J 110 AGRB
12.5	J 125 AGRB

Schlüter®-JOLLY-AGSG

polished chrome black anodised aluminium

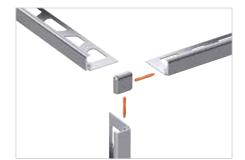
H (mm)	L = 2.50 m Art. No.	
6	J 60 AGSG	
8	J 80 AGSG	
10	J 100 AGSG	
11	J 110 AGSG	
12.5	J 125 AGSG	

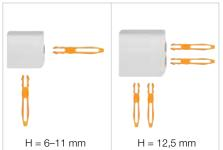
CORNER | CONNECTOR

Schlüter®-JOLLY-A/EV

90° external corner solid aluminium

H (mm)	Art. No.	
6	EV / J 60*	
8	EV / J 80*	
10	EV / J 100*	
11	EV / J 110*	
12.5	EV / J 125*	





Schlüter®-JOLLY/V

connector for JOLLY profiles (4 pcs.)

Art. No.	
V / JPP 4	





To complete the art. no., add the finish (e.g. EV / J 60 ACG)

* Finishes: ABGB - ACG - ACGB - AGRB - AGSG - AK - AKG - AKGB - AM - AMG - AMGB - AT - ATG - ATGB For an overview of finishes and colours as well as information on radius perforation, please see our price list PS 22 from page 284.

Schlüter®-JOLLY-AC



Schlüter-JOLLY-AC are decorative profiles made of colour-coated aluminium to finish and protect tiled external wall corners and other tiled edges, e.g. tiled skirting. The 90 degree angled finishing leg safeguards tiles against mechanical damage. The joint spacers on both sides create a uniform grout joint with the tile. The geometric profile undercutting offers additional bonding surface for the grout. The innovative plug-in connection of the corner pieces results in neat, visually appealing corner formations. (Product data sheet 2.3)

20 3.5 E 90°

H (12.5 mm)

E 90°

H (8–11 mm)

Schlüter®-JOLLY-AC

colour coated aluminium

H (mm)		L = 2.50 m Art. No.
6	3	J 60*
8	3	J 80*
10	6	J 100*
11	(3)	J 110*
12.5	(3)	J 125*

For 3 metre length, add "/300" to art. no. (e.g. J 60 G/300).

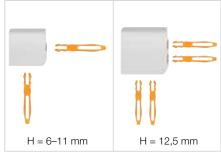
CORNER | CONNECTOR

Schlüter®-JOLLY-AC/EV

90° external corner colour coated aluminium

H (mm)	Art. No.
6	EV / J 60*
8	EV / J 80*
10	EV / J 100*
11	EV / J 110*
12.5	EV / J 125*






Schlüter®-JOLLY/V

connector for JOLLY profiles (4 pcs.)

Art. No.	
V / JPP 4	







To complete the art. no., add the colour (e.g. EV / J 60 MBW)

BW G GM GS MBW MGS PG SB W

* Colours L = 2.50 m: BW - G - GM - GS - MBW - MGS - PG - SB - W Colours L = 3.00 m: BW - GS - MBW - MGS - PG - W

For an overview of finishes and colours as well as information on radius perforation, please see our price list PS 22 from page 284.

Stainless steel/brass finish options





brushed stainless steel

MC chrome plated brass

Aluminium finish options



anodised aluminium



AT matte titanium anodised aluminium



matte copper/bronze anodised aluminium



AM matte brass anodised aluminium



polished chrome anodised aluminium



polished titanium anodised aluminium



AKG polished copper/bronze anodised aluminium



AMG polished brass anodised

aluminium



AGSG polished chrome anodised aluminium, black



ACGB brushed chrome anodised

aluminium



ATGB brushed titanium anodised

aluminium



AKGB brushed copper/bronze anodised aluminium



AMGB brushed brass anodised aluminium



ABGB brushed antique bronze anodised aluminium



AGRB brushed chrome graphite anodised aluminium

Aluminium coatings



TSI aluminium, textured natural ivory



TSC aluminium, textured natural cream



TSBG aluminium, textured natural beige grey



TSB aluminium, textured natural



TSSG aluminium, textured natural



TSG aluminium, textured natural



aluminium, textured natural light anthracite



TSDA aluminium, textured natural dark anthracite



aluminium, textured natural rustic brown



TSOB aluminium, textured natural bronze



stone grey

MBW colour coated aluminium, matte brilliant white



MGS colour coated aluminium, matte graphite black

Aluminium colours



brilliant white - RAL 9003



white - RAL 9010



grey metallic - RAL 9006



pastel grey - no RAL



grey - RAL 7030



black brown - RAL 8019



graphite black - RAL 9011





Informative. Find out more!

Would you like to know more about Schlüter-Systems?
Then you might like to learn more. The quickest way is to visit our website.
For more information, visit our website at www.schluter.co.uk



Your authorised dealer:



PROFILE OF INNOVATION