Schlüter®-SHOWERPROFILE Schlüter®-SHOWERPROFILE Schlüter®-SHOWERPROFILE Schlüter®-SHOWERPROFILE

Innovations for floor level showers



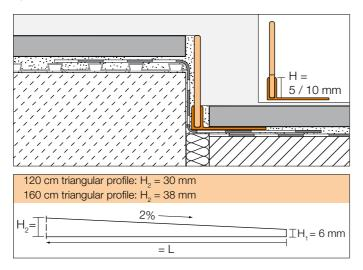
Schlüter-Systems provides you with ...

... easily installed detail solutions for barrier-free, floor-level showers, featuring an innovative sloped profile, a wall connection profile made of brushed stainless steel and Schlüter®-DILEX and -RENO profiles for the professional design of the shower access area.

1 Schlüter®-SHOWERPROFILE-S Triangular profile for sloped edges



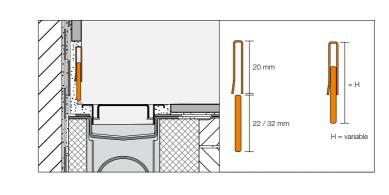
Schlüter®-SHOWERPROFILE-S is a sloped triangular flat profile made of brushed stainless steel flat profile with 2% slope for covering the exposed edges of floor level showers. A fleece fabric is laminated on the reverse of the profile for bonding with the tile adhesive. A matching hard PVC support profile that is available in different heights and features a U shaped installation channel is used for floor side attachment. The triangular profile can be shortened as necessary on the short and/or long side for correct height adjustment. The triangular profile can be used on the left or right side of the floor transition or below the tiles of a lateral wall.



2 Schlüter®-SHOWERPROFILE-R Wall connection profile

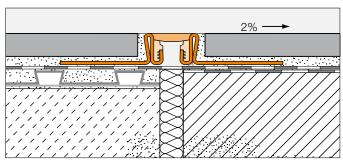


Schlüter®-SHOWERPROFILE-R is a two piece wall transition profile for covering the exposed wall area where the floor slopes down to a perimeter linear drainage channel. The visible surface of the profile consists of brushed stainless steel. A fleece fabric is laminated on the reverse side of the profile for bonding with the tile adhesive. The two piece design, Schlüter®-SHOWERPROFILE-R can be seamlessly adjusted to any height between 23 and 45 mm (available in two lenghts).



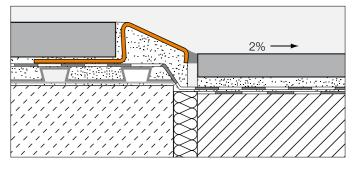
3 Schlüter®-PROFILES

for the shower access area




Installation variant A: Floor level transition with Schlüter®-DILEX movement joint profile





Installation variant B: Splash guard with Schlüter®-RENO-U



Material and shopping checklist

You will need the following materials for installing the sloped profile and the wall connection profile:

Schlüter®-SHOWERPROFILE-S sloped shower profile

Schlüter®-SHOWERPROFILE-R wall transition profile

Dry-set mortar (tile adhesive)

Grou

Further system products for barrier-free showers:

Schlüter®-KERDI-LINE-H or -V drainage channels

Schlüter®-KERDI-LINE A, B or C grate and frame combination

Schlüter®-KERDI-SHOWER sloped trays and levelling boards

Schlüter®-DILEX-EKSN

movement joint profile for the shower access area

Schlüter®-RENO-U

transition profile for the shower access area

Schlüter®-KERDI-KEBA sealing tapes

Schlüter®-KERDI waterproofing membranes

Schlüter®-KERDI-COLL sealing adhesive

Your retail store

Schlüter-Systems KG · Schmölestraße 7 · D-58640 Iserlohn
Tel.: +49 23 71 971-261 · Fax: +49 2371 971-112 · www.schlueter-systems.com
Schlüter-Systems Ltd. · Units 4-6 Bardon 22 · Beveridge Lane · COALVILLE
Leicestershire LE67 1TE · Tel. 00 44 (0) 1530 813396 · Fax. 00 44 (0) 1530 813376
Internet www.schluter.co.uk · E-mail technical@schluter.co.uk · sales@schluter.co.uk

Further information



... Is available in our brochure:

Schlüter-Systems Innovations for floor level showers

or online at:

www.schlueter-systems.com

Perfectly matching system products:

Schlüter®-KERDI-LINE

Linear drainage channel

Schlüter®-KERDI-SHOWER

Levelling boards and pre-formed sloped trays

Schlüter®-SHOWERPROFILE

Wall transition and sloped profiles

Other system solutions

Would you like to know more about Schlüter® products and system solutions for tile installation? The following brochures are available from our distribution partners. For more information, please visit our website at www.schluter.co.uk.




 Schlüter®-DILEX – Profile system for permanently maintenance free movement joints and edge joints




■ Schlüter®-KERDI – Secure waterproofing membrane



 Schlüter®-KERDI-BOARD – Substrate, structural panel, bonded waterproofing



■ Schlüter®-DITRA – universal substrate for damage free tile installations



■ Schlüter®-TREP – Slip resistant stair nosing profiles



■ Schlüter®-BEKOTEC-THERM – The ceramic thermal comfort floor



WALL TRANSITION AND SLOPED PROFILES



INNOVATIVE PROFILES